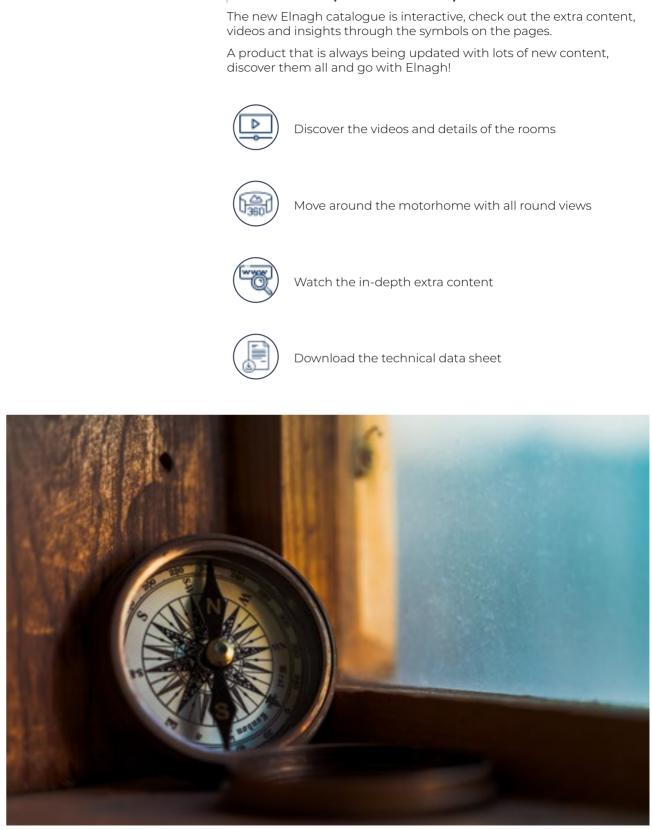


MOTORHOME CATALOGUE 2024







(



BROWSE, DISCOVER, CLICK!

5 | Elnagh 2024





BARON





T-LOFT





MAGNUM















ELNAGH IS AN INTEGRAL PART OF THE HISTORY OF THE ENTIRE RECREATIONAL VEHICLE INDUSTRY WITH 70 YEARS OF

ACTIVITY BEHIND IT

@Inagh

6 | Elnagh 2024

INTRO

Before telling a story, Elnagh tells its vision, a point of view on the future that began when no one was talking about aesthetics, design and made in Italy.

Every project is function and emotion, every detail is research and awareness: this is the sense of creating for Elnagh, drawing a movement of ideas around the journey.





7 | Elnagh 2024

Elnagh is the brand for those looking for practical, functional solutions for their motorhome travel. It offers a complete range of models and types.

Historic ranges with a long tradition, recognised and recognisable, which are never old fashioned.

- INTRO

WHY CHOOSE ELNAGH









Why choose Elnagh



Specialisation, solidity and strength

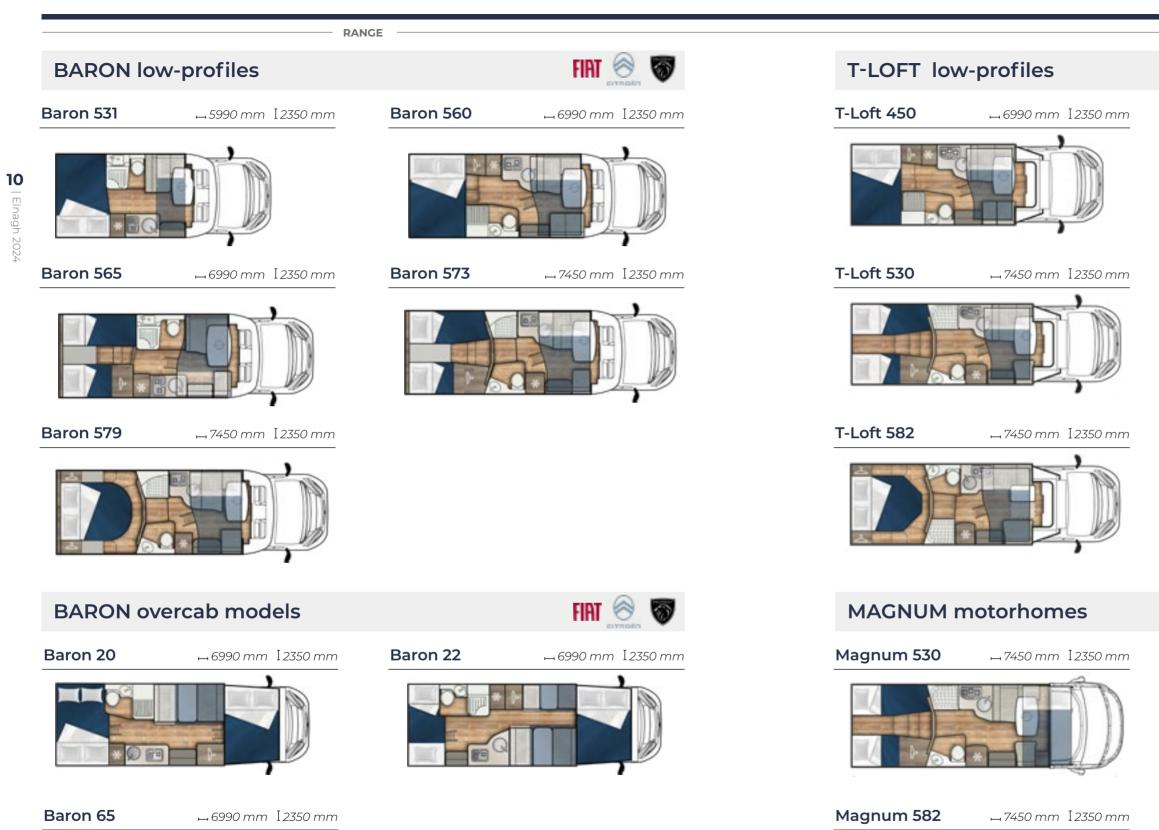
70 years of experience that together with the competence of the production team, offer a vehicle that lasts over time.

Functional spaces and attention to comfort

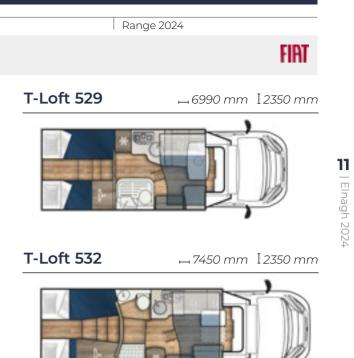
Vehicles that always associate attention to construction technologies with a sensitivity for living comfort.

The reliability of a well-built vehicle

10-year guarantee against infiltration, high-performance materials and state-of-the-art manifacturing processes.









Magnum 532


⊷7450 mm I 2350 mm








| Elnagh 2024







Concept

Ŵ

VERSATILE IN EVERY WAY

15 | Elnagh 2024

There is a perfect Baron for every crew: low-profiles suitable for both couples and families as well as overcab models for large families.

A completely new style to offer the ultimate in comfort and performance on the road.

Eight layouts: 3 overcab models and 5 low-profiles





STANDARD EQUIPMENT FOR RELAXING TRIPS

CHASSIS

upholstery

Start&Stop ABS + ESC Cruise control Driver & passenger airbag Manual cab climate control system Rear view mirrors with defroster Painted bumpers DAB + Radio provision Fix&Go 15" Steel wheel rims Coordinated cabin seat covers with living unit



. (m)



LIVING UNIT COMFORT

- Combi 4 Diesel + CP-PLUS
- Winter Pack
- TV holder
- Thermal cabin blind
- Two-burner triangular hob*
- Skyroof (only on low-profiles)
- Rear skylight 400x400 mm
- Central skylight 400x400 mm
- Rear skylight 400x400 mm
- Seitz windows
- XL* two-part living unit door with window
- and central locking
- Auxiliary bed in dinette
- Refrigerator 137 L
- Isofix
- Day and night area USB socket







EURO 6-D final 2,2 - 140 HP

* no Baron 22

LIVING AREA

Spaces designed to offer you maximum comfort at all times



Travel with who you love

You can convert the dinette into a double and/or single bed depending on the model.

- Swivel seats that integrate into theliving area
- Spacious dinette table with central leg .
- TV holder
- Electrically operated elevating beds Roman blinds .
- .
- Isofix hooks as standard .




Baron 565



Baron 579



Baron 65



Baron 579

Light on board

The Seitz windows and the three skylights above the dinette, in the middle and at the rear depending on the vehicle, ensure that **the compartment is always well ventilated and illuminated**.

In low-profile models, the openable panoramic roof with blind and mosquito net gives the room brightness and ventilation.

Take whatever you need with you

On the sides of the skyroof many storage compartments to bring with you everything you need.





Living area



Baron 573







The convenience of movable and rotatable tables

On the overcabs models, tables available are both fixed or movable.

On the low-profiles models, the table always becomes movable for adapt to your traveling needs.





Baron 579



Living area

23 | Elnagh 2024

A double-X overcab

The Baron's overcab has a depth of 150 cm. It guarantees comfort and safety thanks to its window and anticondensation panels.

To increase your comfort in the living room, on some models the overcab bed can be elevated*.



* Available on overcab Baron 65








Living area





Freedom of movement and space to sleep well



- Large windows and 40x40 cm portlight for more light, with blind and flyscreen
- Adjustable reading spots with integrated USB sockets
- Anti-mite and hypoallergenic mattresses
- Beds with wooden slats
- Wardrobes equipped with hanger for clothes
- Pleated partition curtain or door between living and sleeping area*
- The living and sleeping areas are separated by the opening of the bathroom door that together with the pleated door creates a dressing area**
- 150 cm electrically heightadjustable central bed
- Stowage compartment under the double bed base



*Cutain Baron 65, 565; pleated door Baron 573 e 579 ** Baron 573 e Baron 579




27 | Elnagh 2024

2

Baron 579







Baron 565



Twin beds, maxi stowage

- · Conversion into a maxi double bed by means of the dedicated extension, ideal solution for those who want more
- Reclining backrests, ideal for those who want to relax in the room*



Sleeping area



KITCHEN

Reach new destination while feeling at home.

The new Baron kitchen offers plenty of space without giving up functionality.





- Two-burner hob*
- Large refrigerator, 137 litres
- Kitchen peninsula with large drawers, the upper of which has an internal drawer for cutlery
- Soft-close drawers with assisted, gentle return
- Ceiling wall unit with shelf for practical stowage organisation
- Round stainless steel sink
- LED lights under the worktop for modern
 appeal



31 | Elnagh 2024


Baron kitchens permits you to carry everything you need for your dinners on the road.

Baron 579



BATHROOM

All in order and everything at your fingertips



Bathroom

Þ.



UPHOLSTERY

To each his own Baron







Customization

PRALINE - fabric (standard)

35 ____

MACARON - imitation leather (optional)




T-LOFT -

(Fark

Ant


36 | Elnagh 2024 enhagh 4



37 | Elnagh 2024

- T-Loft







Concept

6

39 | Elnagh 2024

DESIGNED TO MAKE THE MOST OF TRAVEL EXPERIENCES

Maximum comfort, without compromises, suitable for both couples and families of four or five.

Functional in its living solutions, it surprises with its internal living comfort, with many solutions for rationalizing interior space.

The T-Loft range consists of 5 different layouts, all for lowprofile models.





STANDARD EQUIPMENT FOR RELAXING TRIPS

CHASSIS

Start&Stop ABS + ESC Cruise control Driver & passenger airbag Manual cab climate control system Rear view mirrors with defroster Painted bumpers DAB + Radio provision Fix&Go 16" Alloy wheel rims Black grille, skid plate & headlight frame Steering wheel controls Traction+ Coordinated cabin seat covers with living unit upholstery





LIVING UNIT COMFORT

- Combi 4 Diesel + CP-PLUS control panel
- Winter Pack
- Thermal cabin blind
- Three online burner hob
- Skyroof
- Rear skylight 400x400 mm
- Central skylight 400x400 mm
- Seitz windows
- Fridge 145 L on layout greater than 7 m
- TV holder
- Two-part living unit door with window and central locking
- Wooden door separating the living area from the sleeping area*
- Auxiliary bed in dinette**
- Electrical rear bed height adjustment (T-Loft 582) Manual rear bed height adjustment (T-Loft 450) Isofix



LIVING AREA

Classic style and harmony in the rooms. Practical solutions for living spaces according to your needs.







Living area



T-Loft 529



Perfect space, comfortable seats for everyone

Whether you choose the L-shaped or the face-to-face dinette, in the living space there will always be comfortable seating for the whole crew.

- Large windows and portlight
- Seat covers coordinated with the upholstery
 Light wood furniture with grey grains high-gloss
 Laminate finishes
- Soft upholstery with fabric coating and optional . eco-leather
- Moving folding top table with 360° rotation in face-to-face models
- Sliding central table, with 360° rotation on . L-shaped dinette
 Isofix (2 places on L-shaped dinette, 1 place on
- face-to-face)
- Wooden door * .
- Roman blinds .
- TV holder .
- Type-approved 5th seat on L-shaped dinette .





T-Loft 530


T-Loft 582



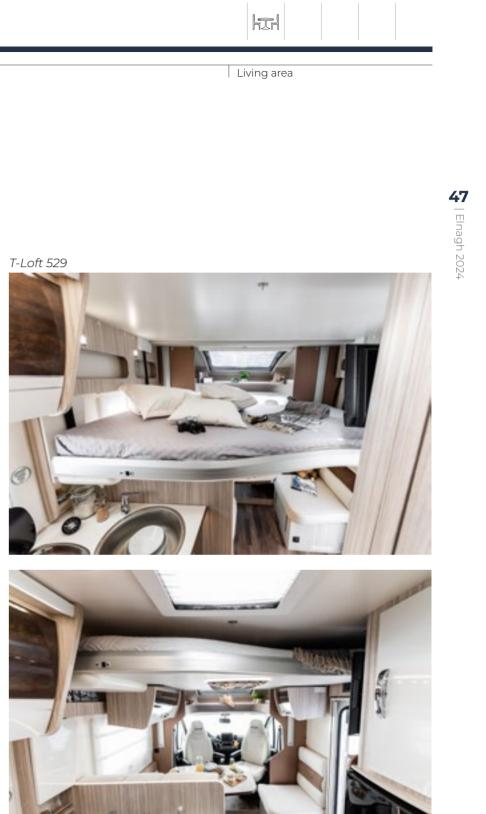


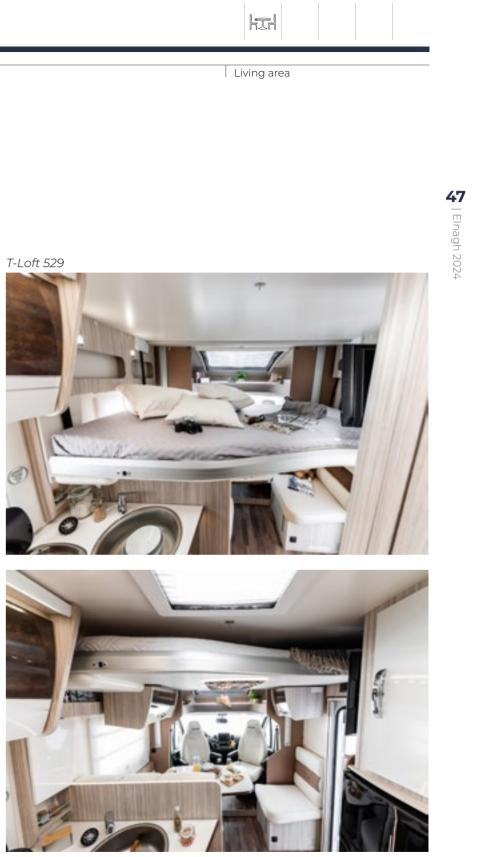
Living area

45 | Elnagh 2024









Go on holiday with who you want, thanks to the elevating bed other two beds are available in dinette.

Elevating bag

SLEEPING AREA

Comfortable environment and privacy in the bedroom



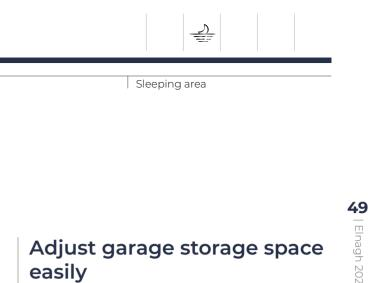
T-Loft 530

- Storage pocket .
- Spotlights for evening reading with integrated USB socket .
- Wardrobes equipped with hanger for clothes .
- Wooden door separating the living area from the sleeping area*
- Socket for aerial connection
- Sleeping space stowable bed . access step
- 2 m twin beds (T-Loft 530 and . 532)

T-Loft 582




* No T-Loft 450




Adjust garage storage space easily

The large central bed 150 cm wide is designed to sleep well and have at the same time enough space to move around.

It is, moreover, height adjustable by electric flexpsace to obtain more volume in the garage compartment without tiring.







Headboard in light eco-leather with double-face pillows, jungle / brown pattern.

- Anti-mite and hypoallergenic mattresses
- Beds with wooden slats
- Conversion into a maxi double bed by means of the dedicated extension
- Transverse bed with manual height
 adjustement system



7

51 | Elnagh 202

T-Loft 530

• Plenty of light in the room, thanks to large windows

 40x40 cm portlights equipped with blind and flyscreen

• Large wall cabinets and wardrobes


KITCHEN

The glossy white of the kitchen wall units contrasts with the dark wood of the trims and floor, for an elegant and exclusive room.

52 LED lights under the worktop complete the ambience, giving it a modern and appealing touch.

T-Loft 530





53 | Elnagh 2024

S





- Kitchen peninsula with shelf and sliding basket
- Three-burner hob
- Kitchen panel equipped with practical hooks
- Soft-close drawers with assisted, gentle return
- Round stainless steel sink with basin
- Large refrigerator, 135 I/145 I depending on the model
- Upper wall unit with double shelf
- Retractable shelf useful to increase the working top









S


55 | Elnagh 2024



BATHROOM

All the comfort you need thanks to the **variablevolume bathroom**. It allows you to make the most of the toilet spaces.







Bathroom



₽Ę.



- Bright and functional environment
- Independent shower with rigid door or integrated
 with rigid partition doors
- Stowage wall units and large shelves
- Opaque double glazed window
- Large mirror with lighting

Bathroom with integrated shower

Separate environments

Shower and toilet are separated.

The environments can be used simultaneously and without limits.





59 | Elnagh 2024

Bathroom

₽<u>∂</u>

T-LOFT

UPHOLSTERY

To each his own T-Loft







WAVE SOFT - microfiber (standard)







6 | Elnagh 2024

WAVE BEIGE - imitation leather + fabric (optional)

WAVE BROWN - imitation leather + fabric (optional)



MAGNUM



Concept

63 | Elnagh 202







Concept

LEAVE agh 2024 WORK AND THE HUSTLE AND BUSTLE AT HOME. **GET ON THE** MAGNUM AND GO!

65

| Elna

With its unmistakable exterior design, it is the perfect balance of elegance and functionality.

With its excellent stowage solu-tions, it offers everything you need for premium comfort both when travelling and during your stay.

The Magnum range consists of 3 different layouts, all for motorhomes.

MAGNUM





STANDARD EQUIPMENT FOR RELAXING TRIPS

CHASSIS

Start&Stop ABS + ESC Cruise control Driver & passenger airbag Covered seats Manual cab climate control system Rear view mirrors with defroster DAB + Radio provision Fix&Go 16" Alloy wheel rims Led type DRL Rear LED lights Steering wheel controls Traction +

LIVING UNIT COMFORT

Winter Pack Three online burner hob Rear skylight 400x400 mm 145 L refrigerator TV holder Seitz windows Pleated blind Auxiliary bed in dinette* Isofix



Concept



Combi 4 Diesel + CP-PLUS digital control

- Central skylight 400x400 mm
- Dinette skylight 700x500 mm

Two-part living unit door with window and central locking

Wooden door separating the living area from the sleeping area

- USB in living area + bedroom
- Electrical rear bed height adjustment (Magnum 582)




*only on MAGNUM 530, optional on MAGNUM 532 and 582

MAGNUM -

LIVING AREA

The interior living solutions are practical without sacrificing the comfort of cosy rooms. The interior features warm tones and glossy finish on panels, wall units and table.







Living area



Magnum 532

MAGNUM



Rooms separated by an elegant wooden door

- Comfortable and spacious dinette
 Soft upholstery with fabric coating and optional eco-leather
 Large windows and portlights
 Large stowage compartment on the side of the passenger seat
- Moving folding top table with 360° rotation in face-to-face . models
- Sliding central table, with 360° rotation in models with I-shaped dinette TV holder .
- •
- Panoramic skylight 70x50 cm Approved 5th seat .
- .
- . Roman blinds







Living area

71 | Elnagh 2024

Magnum 530

MAGNUM -



Magnum 532

Space-saving elevating bed

Go on holiday with whoever you want, thanks to the elevating bed there are two more beds available and **even if the elevating bed is lowered you can sit comfortably in the dinette**.



- MAGNUM -

SLEEPING AREA


Elegant and spacious rooms to rest like at home



Magnum 532

Conversion into a maxi double bed by means of the dedicated extension

• Electric rear bed height adjustement system (Magnum 582)



All the privacy you need

With the wooden door separating the living area from the sleeping area.







Magnum 532

Take with you whatever you need

Take what you want with you. If you don't like having to give up your comforts, you can take everything you need with you thanks to the large stowage compartments on Magnum.

- Headboard in light eco-leather with double-face pillows, jungle / brown pattern
- · Comfortable storage pockets







2





KITCHEN

Refined interiors in warm tones with a glossy finish on the panels; wall and table units combine with LED lights under the worktop for a room with a sophisticated and appealing touch.



- Kitchen peninsula with shelf and sliding basket
 Three-burner hob
 Kitchen panel equipped with practical hooks

- · Round stainless steel
- Upper wall unit with double shelf

Kitchen

S



Magnum 532




Retractable shelf useful to increase the working top



Top of the range equipment with large refrigerator 145 lt.

Magnum 532





S



81 | Elnagh 2024

- Pull-out basketSoft-close drawers with assisted, gentle return

MAGNUM


BATHROOM

The independent bathroom is synonymous with comfort and practicality.





Thanks to the bathroom door and the rigid door for day/night separation you can create a comfortable dressing area.



The environments can be used simultaneously

- .
- .

- Large mirror with lighting

Bathroom

83 | Elnagh 2024

Bright and functional environment

Independent shower with rigid or integrated door, with rigid partition wings

- Stowage wall units and large shelves
- Opaque double glazed window

MAGNUM -

UPHOLSTERY

To each his own Magnum







WAVE SOFT - microfiber (standard)







WAVE BEIGE - imitation leather + fabric (optional)

WAVE BROWN - imitation leather + fabric (optional)

					- Castornico Joan Linagini	
PACK EXPO SOLAR PANEL - SINGLE REAR-VIEW CAMERA -	PACK EXTRA WARM	CHECK THE PAC	CHECK THE PACK AVAILABILITY DEPENDING ON THE RANGE			
PLEATED CAB BLIND	COMBI 6E HEATING	Pack	baron	T-Loft	m a g n u m	
		PACK EXPO	\checkmark	V	-	
PACK TRAVEL FIAT*	PACK EXTRA TECH FIAT**	PACK EXPO (MAGNUM)		-		
16" ALLOY WHEEL RIMS WITH COMPOSITE	FULL DIGITAL CLUSTER - AUTOMATIC CLIMATE	PACK TRAVEL FIAT		-	-	
SUSPENSION - BLACK SKID PLATE - BLACK FRONT GRILLE - BLACK HEADLIGHT FRAME - TRACTION	CONTROL SYSTEM - ELECTRIC HANDBRAKE	PACK TRAVEL CITROËN/ PEUGEOT	\checkmark			
PLUS - FOG LIGHTS WITH CORNERING FUNCTION - STEERING WHEEL CONTROLS		PACK ELEGANCE	\checkmark		-	
PACK ELEGANCE*		PACK ELEGANCE MAGNUM			\checkmark	
TECHNO DASHBOARD - TPMS - LEATHER COVERED	PACK EXPO (MAGNUM)	PACK ELEGANCE PLUS FIAT	\checkmark	\checkmark	-	
STEERING WHEEL AND GEAR LEVER KNOB	SOLAR PANEL - SINGLE REAR-VIEW CAMERA	PACK EXTRA TECH (FIAT)	\checkmark	\checkmark		
		PACK MATIC (FIAT)	\checkmark		\checkmark	
PACK ELEGANCE (MAGNUM)	PACK ENJOY OUTDOOR	PACK EXTRA WARM	\checkmark	\checkmark		
TECHNO DASHBOARD - TPMS - LEATHER COVERED STEERING WHEEL AND GEAR LEVER KNOB	EXTERNAL GAS SOCKET - SHOWER IN THE GARAGE - EXTERNAL MULTIMEDIA SOCKET (12 V/220 V/TV) -	PACK ENJOY OUTDOOR	\checkmark	\checkmark	\checkmark	
	EQUIPPED GARAGE WALL - ENCLOSURE	PACK TV DIGIT/SAT	\checkmark	\checkmark	\checkmark	
PACK ELEGANCE PLUS FIAT*		PACK TV WIFI	\checkmark	\checkmark	\checkmark	
TECHNO DASHBOARD - TPMS - FULL LED HEADLIGHTS - LEATHER COVERED STEERING WHEEL AND GEAR LEVER KNOB		🗹 Available - Not availab	ble			
PACK MATIC *	PACK TV DIGIT/SAT					
AUTOMATIC TRANSMISSION - MATIC ADHESIVE	24" SMART TV - DIGITAL OR SATELLITE AERIAL					
PACK TRAVEL CITROËN/PEUGEOT***	PACK TV/WIFI					
16" ALLOY WHEEL RIMS - TRACTION PLUS - FOG LIGHTS - STEERING WHEEL CONTROLS	24" SMART TV - WIFI ROUTER	*Baron: Fiat Travel Pack obligatory for Matic Pack **Elegance/Elegance Plus Pack and Travel Pack « ***Citroën/Peugeot Travel Pack obligatory for El	obligatory for Extra Tech Pack	l on Heavy chassis		

PACKS

86 | Elnagh 2024

Customise your Elnagh motorhome

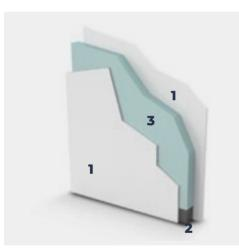


CONSTRUCTION TECHNOLOGY



Wall with double sheet of fiberglass, external and internal, PVC frame and waterproof plastic inserts, thickness 30 cm.

- 1. Fibreglass
- 2. Composite resin chassis
- 3. Waterproof plastic material



Roof by a double sheet of fiberglass, external and internal, PVC chassis and waterproof plastic inserts, thickness 30 cm.

- 1. Fibreglass
- 2. Composite resin chassis
- 3. Waterproof plastic material

Floor, 54-cm thick, with non-slip, abrasion-resistant PVC lining, consisting of an external fibreglass sheet and internal multilayer, PVC frame and waterproof plastic inserts.

- 1. Non-slip and abrasion-resistant PVC
- 2. Waterproof plastic material
- 3. Multi-layered plywood
- 4. Fibreglass



Breathe fresh air

The Elnagh design team studied the optimum way to even out the temperature and avoid condensation.

Wall units installed by leaving space from the wall of the motorhome. Air flows evenly, preventing condensation and mould.





Construction technology

Anti-condensation panels spaced from the wall in the living and sleeping areas for air and heat circulation.


THE GARAGE



Fibreglass lower cover to protect the compartment from outside moisture.

The interior is 30-mm thick plastic, with structural strips for greater rigidity and tightness.


The floor is made of linoleum to protect the loading surface from wear and make it easier to clean.



Stowage

Magnum 532

- **HEATED >** Maxi-garage with heating vents •
- VARIABLE VOLUME > Manual bed height adjustement system on transversal bed, electrical system • on central bed and Baron 20 allows you to have more space wherever you want, in your room or in the garage
- EASY TO LOAD > Double access door, creating through-loading compartment. The doors open at 180° •
- LIGHTED > Maxi-garage with light
- LONG LASTING > Anti-rain, anti-splash and anti-frost rubber weatherstrips ensure opening even at low temperatures
- PAYLOAD* > 300 KG max. •



* Weight that can technically be loaded which affects the type-approved places or the remaining total payload

INTERNAL STOWAGE



Stowage in the cab

Open cab cut-out designed for convenient stowage. In the overcab models, convenient stowage pockets are provided. The motorhome models are equipped with a largecontainer on the side of the passenger seat where you can store all your accessories.



Maxi basket in the kitchen

The baskets inside the kitchen unit doors are spacious stowage of provisions or accessories.

Magnum 532

Vertical doors and large drawers, with internal drawer for cutlery or accessories.


Wardrobes

All wardrobes and cabinets are spacious and equipped with hangers.

Elevating beds

A simple mechanism allows you to raise the slatted bases in the beds and make use of the wardrobes and stowage space under the beds.





Stowable steps if necessary.

Magnum 532





93

The bed steps have a dual function: they facilitate access to the beds and can be stowed

CHASSIS FIAT Created from the continuous

cooperation with manufactures,

combination of chassis and living

unit. There are many presettings

to facilitate the transformation,

a specific electrical system and

a cab designed with reinforced

FIAT

Fiat Ducato is the perfect

uprights and pre-cut roof.

Euro 6D Final

140 CV

180 CV

STANDARD EQUIPMENT

DASHBOARD

Ducato offers a brand dashboard:

- Comfortable & User friendly
 - White Backlighting, extended to every single command

ELECTRIC POWER STEERING SYSTEM

Electric power steering system on whole range:

- Power supply technology adapts steering effort to vehicle speed
 - Increased steering precision
- Higher driving pleasure, while reduces effort during parking maneuvers
- Improves fuel consumption and reduce CO2 emissions thanks to the adaptive energy consumption Keep current steering ratio

STEERING WHEEL AND GEAR LEVERS

Car-like design - three spoke style The gear lever is more ergonomic and rounded, with an elegant glossy finish.

ESC: Electronic Stability Control

- CROSS WIND ASSIST. Through the use of brakes, intervenes to help stabilize the vehicle through strong crosswinds, helping to keep the vehicle from drifting out of its lane.
- TRAILER STABILITY CONTROL SYSTEM. Detects when a trailer is starting to oscillate and corrects any dangerous trailer swing, through a combination of either torque reduction and/or individual wheel braking.
- POST COLLISION BRAKING SYSTEM. Intervenes in the event of an accident, automatically applying brakes to prevent secondary potential collisions.

CRUISE CONTROL for complete relaxation at the wheel, the speed is constant and the foot is free to move.Includes Speed limiter, which prevents you from exceeding the set maximum speed.

ECOPACK consisting of: - Start and Stop system: for reduced fuel consumption. Automatically restarts at the touch of the accelerator pedal - Smart alternator: intelligent alternator that provides only the energy needed - Electronic fuel pump: for energy saving and high fuel efficiency.

MANUAL CAB CLIMATE control enhanced and diffused ventilation to the entire cab.

CHASSIS CITROËN/ PEUGEOT

STANDARD EQUIPMENT

• ESP

.

- CRUISE CONTROL .
- DOUBLE AIRBAG
- HEIGHT-ADJUSTABLE SEATS AND DOUBLE ARM REST .
- CHROME INSTRUMENT CLUSTER •
- USB SOCKET ON DASHBOARD + CUP HOLDER
- RADIO PROVISION WITH DAB AERIAL











Chassis

MANUAL CAB CLIMATE CONTROL

- ELECTRIC DOOR MIRRORS AND DEFROSTER
- CITROËN CHROME FRONT GRILLE



QUALITY CONTROL

QUALITY AND TEST

Because we know that satisfying our customers depends greatly on the quality of our products.



Elnagh puts its own experience and expertise at the service of every van produced and follows it throughout the production stage with inspections and tests from design to delivery that meet European standards.

The same quality standards are demanded of suppliers: for the most strategic components, a check is carried out when the material is received and before it is used in production.



electrical systems.







temperatures.



Performance tests on the components used. Durability of materials, resistance to stress, reliability and compliance with European regulations in the design of the seatbelt unit.

Quality and test

Check of operation and correct installation of the



Test on operation of the gas pipes.

Correct installation of the hydraulic systems.

Specific testing in climatic chamber to check the resistance, duration and performance of the materials selected at extremely high/low

ELNAGH

Just a click away!

The ELNAGH world at the click of a button. On www.elnagh.com you'll find every product detail, model photos, sales network. All the innovations in real time, special initiatives, limited offers and much more.



Connect from your PC, tablet or smartphone and discover the ELNAGH web world!

Elnagh is VAN as well!

Discover the innovations of the E-Van range in the VAN 2024 catalogue



Do you want more information? Find your nearest dealer

elnagh.com

TO FIND OUT WHAT'S NEW AND SHARE YOUR OPINION FOLLOW ELNAGH ON SOCIAL CHANNELS





SEA S.p.A. operates with an Integrated Environment and Safety Management System.

NOTES

ELNAGH reserves itself the right to change the characteristics and the furnishings of all its models with no advance notice required; all data contained in this leaflet must therefore be considered approximate and non-binding.

Despite thorough checks of the contents, we cannot exclude possible printing and/or translating errors.

This catalogue does not constitute contractual documentation.

For the above reasons, all information relating to the specifications and equipment of each model must be requested prior to purchase from the dealer, who, as the sole contact person, will confirm or correct the data published by updating the customer on the characteristics and actual equipment of the relevant vehicle being negotiated.

Any reproduction, including in part, of the test or of the content of this document is prohibited.

The indicated weights are exclusively approximated. Tolerances of +/-5 % are allowed.

Generally speaking, special equipment and options increase the no-load weight and entail a reduction in the payload.

We hereby decline any and all responsibility in case structural changes are made to the vehicle; any assembly, disassembly or changes carried out by unauthorised workshops may jeopardise your safety and cause the warranty clauses to be forfeited.

For additional information on installation and technical details, please contact one of our dealers.

www.elnagh.com